

S-SERIES SPT, SPX Low Flow Meters



GENERAL INFORMATION

These versatile impeller flowmeters are available in 3/8", 1/2", 3/4", and 1" nominal pipe sizes with female NPT threads (SAE optional). They employ jewel bearings to allow for very low minimum flow rates and superior life.

With a body material of polypropylene, the **SPX** is an economical choice for metering water or low corrosion fluids. The lens cover is available in a choice of materials: acrylic for visual flow indication of low-corrosion fluids; polypropylene when more corrosion resistance is needed. The standard rotor assembly is Kynar with tungsten carbide shaft (ceramic shaft optional). The O-ring is EPDM.

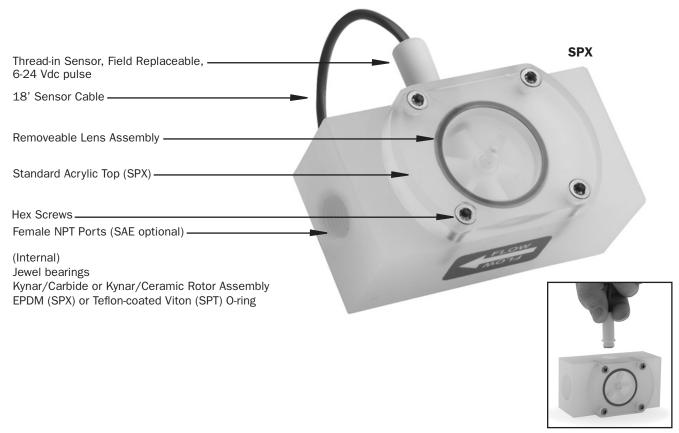
The **SPT** offers greater chemical resistance with a Teflon body and cover, Teflon-coated Viton O-ring, and standard Kynar/ceramic rotor assembly (silicon carbide shaft optional).

The pulse output of these meters is compatible with many different types of controls, including a full range of Seametrics rate displays and controls. The Seametrics FT420 provides flow rate and total flow indication, with 4-20 mA output capability. The FT415 is a battery-operated rate & total display. For metering pump pacing or interfacing with lowspeed counters, the PD10 pulse divider is recommended. The AO55 may be used for blind 4-20mA transmission.



S-SERIES SPT, SPX Low Flow Meters

FEATURES



FIELD REPLACEMENT OF SENSOR

PECIFIC	CATIONS*	SPX	SPT	
Connection Ports Sensor Cable		3/8", 1/2", 3/4", 1", Female NPT thread (SAE optional)	3/8", 1/2", 3/4", 1", Female NPT thread (SAE optional) 18 feet standard (Maximum cable run 2000 ft.)	
		18 feet standard (Maximum cable run 2000 ft.)		
Materials	Body	Polypropylene	TFE Teflon	
	Rotor	PVDF (Kynar)	PVDF (Kynar)	
	Shaft	Nickel tungsten carbide (zirconia ceramic optional)	Zirconia ceramic (silicon carbide optional)	
	0-Ring	EPDM (Kalrez or Teflon-coated Viton optional)	Teflon-coated Viton (EPDM or Kalrez optional)	
	Bearings	Ruby ring and ball	Ruby ring and ball	
	Cover	Acrylic (Polypro optional)	TFE Teflon	
Maximum Temperature		160° F (70° C)	160° F (70° C)	
Maximum Pressure		150 PSI (10 bar)	150 PSI (10 bar)	
Accuracy		±1% of full scale	±1% of full scale	
Power		5-24 Vdc, 2 mA min	5-24 Vdc, 2 mA min	
Outputs		Current sinking pulse, 6-24 Vdc	Current sinking pulse, 6-24 Vdc	
Regulatory		(€ Mark (Standard Power Only)	(Mark (Standard Power Only)	

^{*}Specifications subject to change • Please consult our website for current data (www.seametrics.com).

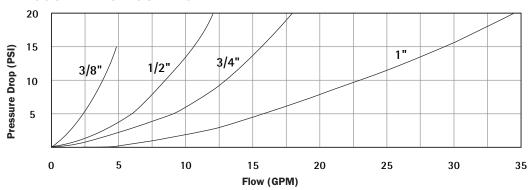


FLOW RANGE

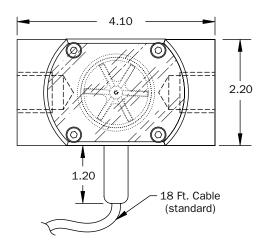
Model #	*K-Factor (pulses/Gal)		Gal/Min	Liter/Min
	SPT	SPX		
-038	1394	1417	0.07-5	0.27-18.9
-050	634	658	0.1-10	0.38-37.9
-075	476	468	0.2-20	0.75-75
-100	250	254	0.5-40	1.9-150

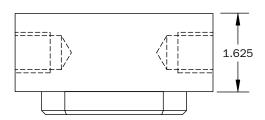
^{*}Nominal K-factors (based on averages) for standard 2-magnet SPT and SPX. High resolution (6-magnet) K-factors are approximately tripled.

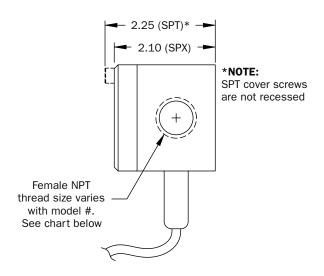
PRESSURE DROP CURVES



DIMENSIONS







Model #	NPT Thread Size
-038	3/8"
-050	1/2"
-075	3/4"
-100	1"



S-SERIES SPT, SPX Low Flow Meters

HOW TO ORDER

MODEL

 ${\sf Polypro/Acrylic} = \textbf{SPX}$

TFE Teflon = SPT

SI7F

3/8" (0.07-5 GPM) = -038

1/2" (0.1-10 GPM) = **-050**

3/4" (0.2-20 GPM) = **-075**

1" (0.5-40 GPM) = **-100**

OPTIONS

Ceramic shaft (SPX) = -01

Micropower pickup (use with FT415 or DL76 only) = -04

Polypro cover (SPX) = -12

High resolution rotor = -13

Teflon-coated Viton O-ring (SPX) = -25

Kalrez O-ring = -59

Silicon carbide shaft = -68

EPDM O-ring (SPT) = -69

ACCESSORIES

Rate and Total Indicator, DC powered = FT420

Rate and Total Indicator, Battery powered = FT415

Blind Analog Transmitter (4 to 20 mA) = AO55

Batch Flow Processor = FT520

Data Logger = **DL76**

Plug-in Power Converter, 100-115 Vac, 24 Vdc = PC3

Panel Mount Plug-in Power Converter, 100-115 Vac, 24 Vdc = PC2

SUPPLIER CONTACT INFORMATION